

# DS-1280ZJ-DM21

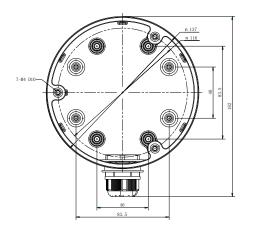
Wall Mounting Bracket for

**Dome Camera** 

### Features:

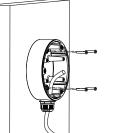
- Aluminum alloy material with surface spray treatment
- Waterproof design

#### **Dimension:**



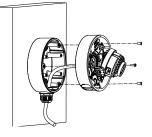
#### **Installation Step:**

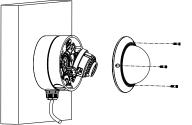
- (1) Choose the appropriate wall to install the bracket and thread the cable
- (2) Separate basement and dome of camera
- (3) Fix the basement of camera to bracket and thread the cable
- (4) Adjust the angle of view, fix the lower case, and complete the installation





Note: The actual dome camera may vary from the picture above.





## **Order Model:**

DS-1280ZJ-DM21

#### Parameter:

Model	DS-1280ZJ-DM21
	Wall Mounting Bracket for
Parameters	Dome Camera
Appearance	Hikvision White
Material	Aluminum Alloy
Dimension	Φ 137×42mm
Weight	250g

### Notice:

- The bracket should be installed on flat wall
- Waterproof rubber is necessary for outdoor application
- The wall must be capable of supporting over 3 times as much as the total weight of the camera and the mount.
- The maximum load capacity of the bracket is 4.5KG